# **INSTALLATION MANUAL**

38160A













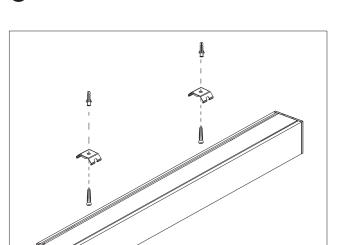


230V | SMD 2835 | 40W | IP20 | Aluminium Complete with 1000mA driver / Optional suspension kit 050170.

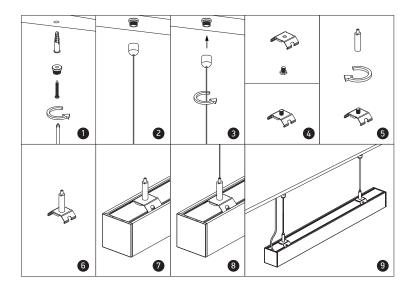




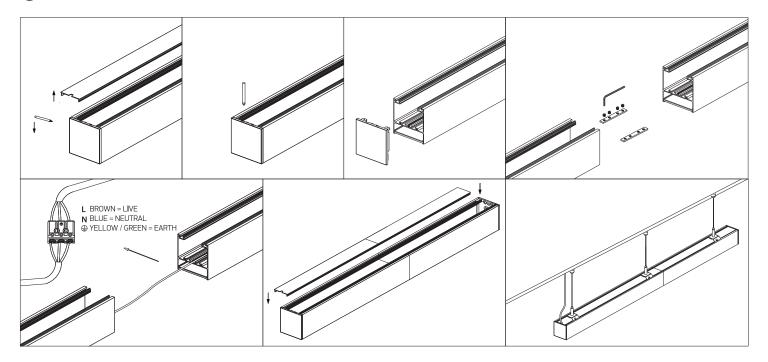
### A SURFACE INSTALLATION



# **B** SUSPENDED INSTALLATION



## **C** CONNECTION



#### Warnings:

- 1. Make sure that the product is installed properly before connecting to electricity.
- 2. Do not cover the fitting.
- 3. Maintenance and installation should only be carried out by a professional electrician.

